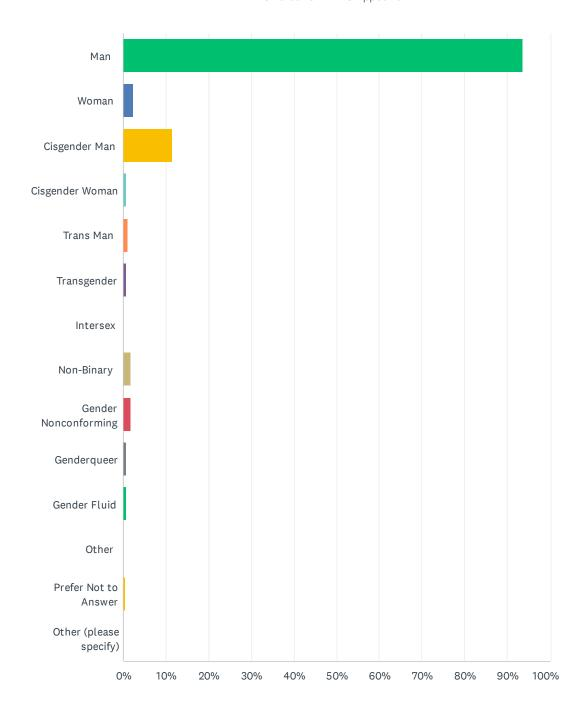
Q1 I Am A (select all that apply):

Answered: 312 Skipped: 0

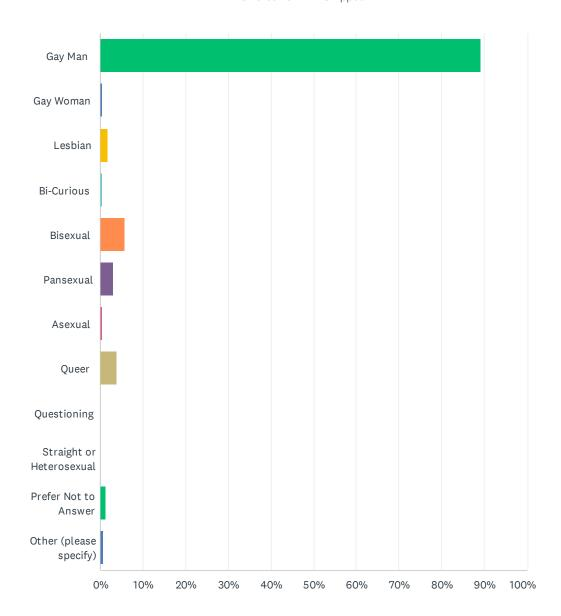


Hotspots! Annual 2022 LGBTQ+ Sex Survey

ANSWER CHOICES	RESPONSES	
Man	93.59%	292
Woman	2.24%	7
Cisgender Man	11.54%	36
Cisgender Woman	0.64%	2
Trans Man	0.96%	3
Transgender	0.64%	2
Intersex	0.00%	0
Non-Binary	1.60%	5
Gender Nonconforming	1.60%	5
Genderqueer	0.64%	2
Gender Fluid	0.64%	2
Other	0.00%	0
Prefer Not to Answer	0.32%	1
Other (please specify)	0.00%	0
Total Respondents: 312		

Q2 How Do You Identify (select all that apply):

Answered: 311 Skipped: 1

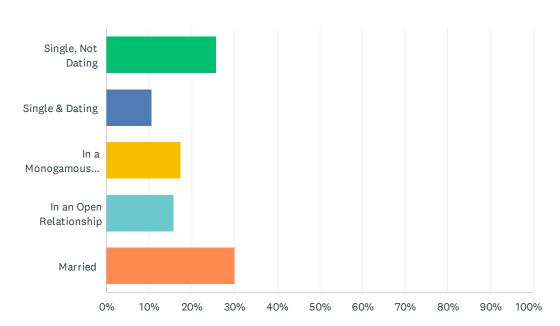


Hotspots! Annual 2022 LGBTQ+ Sex Survey

ANSWER CHOICES	RESPONSES	
Gay Man	89.07%	277
Gay Woman	0.32%	1
Lesbian	1.61%	5
Bi-Curious	0.32%	1
Bisexual	5.79%	18
Pansexual	2.89%	9
Asexual	0.32%	1
Queer	3.86%	12
Questioning	0.00%	0
Straight or Heterosexual	0.00%	0
Prefer Not to Answer	1.29%	4
Other (please specify)	0.64%	2
Total Respondents: 311		

Q3 I Am:

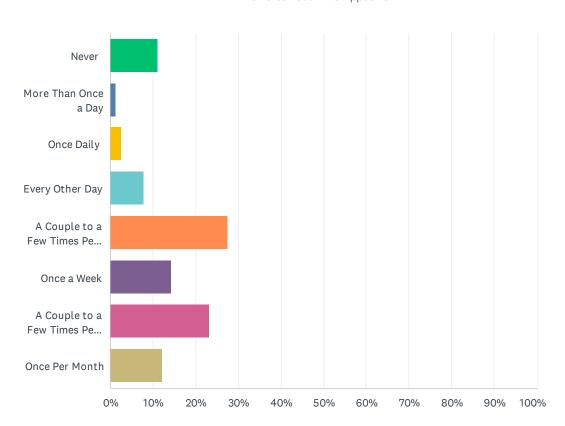




ANSWER CHOICES	RESPONSES
Single, Not Dating	25.89% 80
Single & Dating	10.68%
In a Monogamous Relationship	17.48% 54
In an Open Relationship	15.86% 49
Married	30.10% 93
TOTAL	309

Q4 How Often Do You Have Sex?

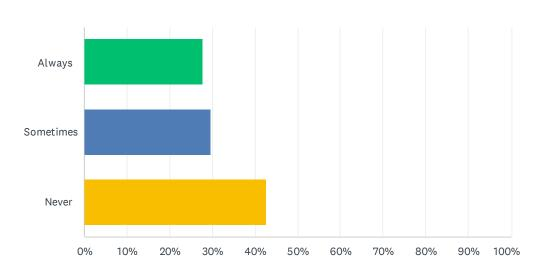
Answered: 306 Skipped: 6



ANSWER CHOICES	RESPONSES	
Never	11.11%	34
More Than Once a Day	1.31%	4
Once Daily	2.61%	8
Every Other Day	7.84%	24
A Couple to a Few Times Per Week	27.45%	84
Once a Week	14.38%	44
A Couple to a Few Times Per Month	23.20%	71
Once Per Month	12.09%	37
TOTAL		306

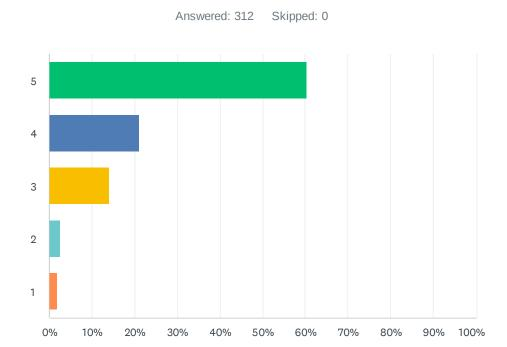
Q5 How Often Do You Practice Safe Sex?

Answered: 310 Skipped: 2



ANSWER CHOICES	RESPONSES	
Always	27.74%	86
Sometimes	29.68%	92
Never	42.58%	132
TOTAL		310

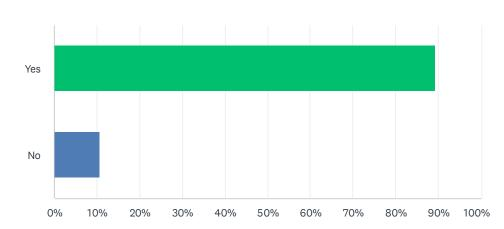
Q6 On a Scale From 1 to 5, How Important is Kissing to You (5 Being The Most Important)



ANSWER CHOICES	RESPONSES
5	60.26% 188
4	21.15% 66
3	14.10% 44
2	2.56%
1	1.92%
TOTAL	312

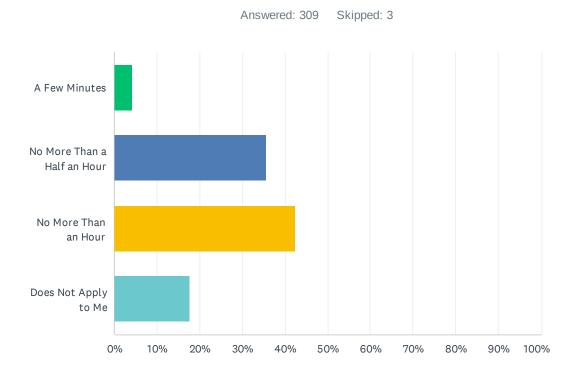
Q7 Is Foreplay an Important Part of Sex to You?





ANSWER CHOICES	RESPONSES	
Yes	89.42%	279
No	10.58%	33
TOTAL		312

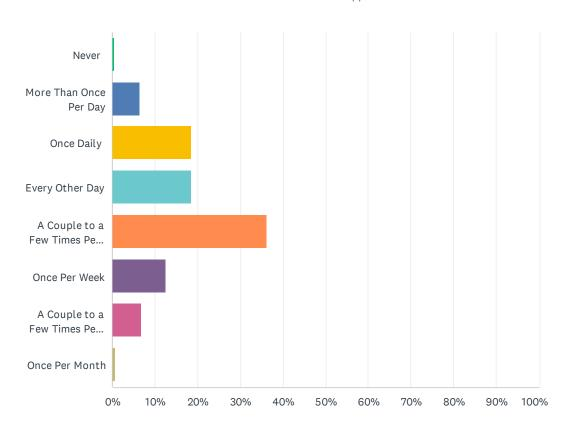
Q8 How Long Should an Individual Sex Session Last?



ANSWER CHOICES	RESPONSES
A Few Minutes	4.21%
No More Than a Half an Hour	35.60% 110
No More Than an Hour	42.39% 131
Does Not Apply to Me	17.80% 55
TOTAL	309

Q9 Ideally, How Often Would You Like to Have Sex?

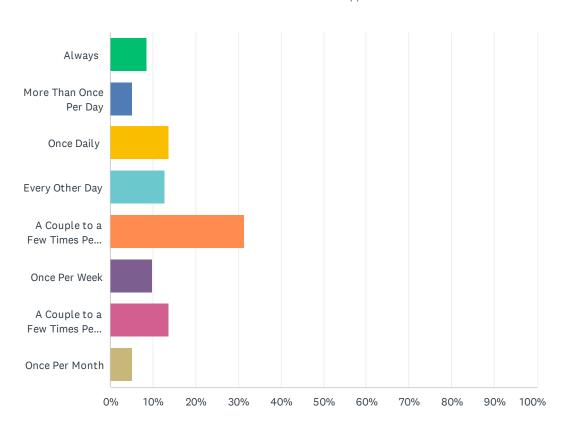
Answered: 312 Skipped: 0



ANSWER CHOICES	RESPONSES	
Never	0.32%	1
More Than Once Per Day	6.41%	20
Once Daily	18.59%	58
Every Other Day	18.59%	58
A Couple to a Few Times Per Week	36.22%	113
Once Per Week	12.50%	39
A Couple to a Few Times Per Month	6.73%	21
Once Per Month	0.64%	2
TOTAL		312

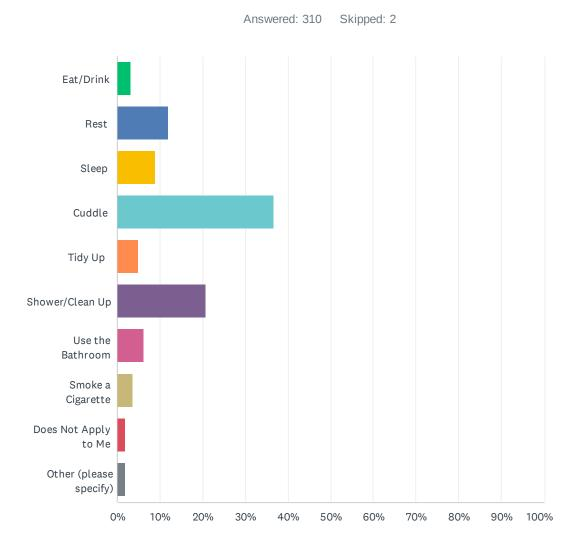
Q10 How Often Do you Pleasure Yourself?





ANSWER CHOICES	RESPONSES	
Always	8.47%	26
More Than Once Per Day	5.21%	16
Once Daily	13.68%	42
Every Other Day	12.70%	39
A Couple to a Few Times Per Week	31.27%	96
Once Per Week	9.77%	30
A Couple to a Few Times Per Month	13.68%	42
Once Per Month	5.21%	16
TOTAL		307

Q11 What Do You Like to do Immediately After Sex?



Hotspots! Annual 2022 LGBTQ+ Sex Survey

ANSWER CHOICES	RESPONSES	
Eat/Drink	3.23%	10
Rest	11.94%	37
Sleep	9.03%	28
Cuddle	36.77%	114
Tidy Up	4.84%	15
Shower/Clean Up	20.65%	64
Use the Bathroom	6.13%	19
Smoke a Cigarette	3.55%	11
Does Not Apply to Me	1.94%	6
Other (please specify)	1.94%	6
TOTAL		310